KStrong® Single Seam Roof Anchor (ANSI)

DESIGN

- Roof top anchor device is designed to be fixed on metal standing seam and I beams to install horizontal life lines.
- Trolly lateral hinge (Swivel anchorage eye) on the top provides universal connection and is used as an anchorage point.
- The anchor is fixed on to the roof top by use of Screw set.
- Can be installed on up to 0.91 in. (23 mm) bulb size on standing seam roof.

MATERIAL

Aluminum Alloy & Stainless Steel

FINISH

Natural Silver, Anodized

MINIMUM BREAKING STRENGTH

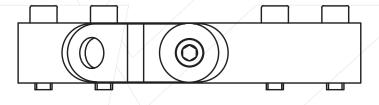
25 kN.

RELEVANT STANDARDS

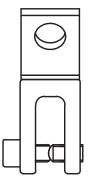
Meets or Exceeds ANSI/ASSP Z359.18-2017

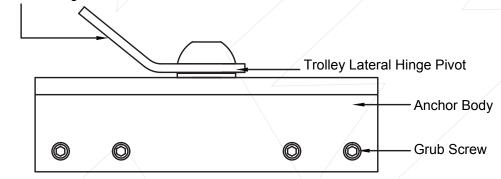
WEIGHT

 $1.84 \text{ lbs.} \pm 0.02 \text{ lbs.}$ (834 gm $\pm 10 \text{ gm}$).



Trolley Lateral Hinge





STRONC

1-833-KSTRONG | KStrong.com